Modular Cooking Range Line 700XP Half Module Electric Bain Marie Top

ITEM #
MODEL #
NAME #
SIS #
AIA#



Modular Cooking Range Line

700XP Half Module Electric Bain Marie Top

371096 (E7BMEDB000)

700XP HALF MODULE ELECTRIC BAIN MARIE TOP - 230 V

Short Form Specification

Item No.

To be installed on open base installations, bridging supports or cantilever systems. Maintains cooked food at serving temperature by using hot water inside the well. Water temperature controlled by thermostat with maximum temperature of 90 °C. Exterior panels in stainless steel with Scotch Brite finish. One piece pressed work top in 1.5 mm thick stainless steel. Rightangled side edges to allow flush-fitting junction between units.

Main Features

- Unit to be mounted on open base cupboards, bridging supports or cantilever systems.
- Bain Marie used for keeping cooked food at serving temperatures using hot water.
- Incoloy armoured heating elements positioned beneath the base of the well.
- Water basin is seamlessly welded into the top of the appliance.
- Filling water level is plate-marked on the side of the well.
- Unit to feature manual refill of well.
- Water temperature controlled by thermostat with maximum temperature value of 90 °C.
- Basin drained by tap on the front of the machine.
- All major compartments located in front of unit for ease of maintenance.

Construction

- All exterior panels in Stainless Steel with Scotch Brite finishing.
- One piece pressed 1.5 mm work top in Stainless steel.
- Model has right-angled side edges to allow flush fitting joints between units, eliminating gaps and possible dirt traps.

Optional Accessories

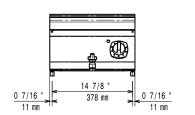
Support for bridge type installation, 400mm	PINC 200154
 Water column with swivel arm (water column extension not included) 	PNC 206289
Water column extension for 700 line	PNC 20629
• Frontal handrail, 400mm	PNC 216046
 Large handrail - portioning shelf, 400mm 	PNC 216185
 2 side covering panels for top appliances 	PNC 216277
 Drilled false bottom half module for bain-marie 	PNC 921622

APPROVAL:

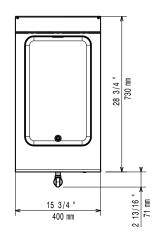


Modular Cooking Range Line 700XP Half Module Electric Bain Marie Top

Front



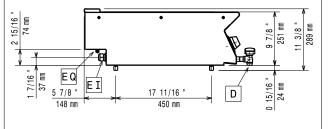
Top



D = Drain

EI = Electrical connection

Side



Electric

Supply voltage:

371096(E7BMEDB000) 230 V/1N ph/50/60 Hz

Total Watts: 1.5 kW

Water:

Water Drain: 2"(50 mm)

Key Information:

Usable well dimensions (width): 306 mm
Usable well dimensions (height): 156 mm
Usable well dimensions (depth): 510 mm

Thermostat Range: 30 °C MIN; 90 °C MAX

Net weight:20 kgShipping weight:25 kgShipping height:520 mmShipping width:460 mmShipping depth:820 mmShipping volume:0.2 m³

If appliance is set up or next to or against temperature sensitive furniture or similar, a safety gap of approximately 150 mm should be maintained or some form of heat insulation fitted.

