
SPIKA MS300 Slim



Modular Ice Cube Maker

SKOPE ID: Half Dice - SPIKA MS300 HD Slim & Full Dice - SPIKA MS300 FD Slim Dimensions: 559mm (W) x 621mm (D) x 659mm (H) Ice Production: 305kg per 24h (Air temperature 21°C, Water temperature 15°C) Storage Capacity: Separate Storage Bin Required



Description

Modular ice maker producing crystal-clear ice cubes, production 305kg/24 hours with reduced water usage and electricity. R452A refrigerant - a 45% reduction in GWP (global warming potential) over previous R404A. Suitable for bars and smoothie bars that require high volumes of ice. New electronic control enhances the performance and adapts to extreme climates, rated to 43 degrees Celsius. ITV patented Anti Scale Spray System works to avoid Limescale deposits and reduces vibrations. The modular unit is stackable with the addition of a connection kit accessory. Side and Rear ventilation system allows machine to be built-in (ventilation clearances required). The never-stop motor pump from ITV is designed without seals to prevent deterioration in hard water regions. Requires separate storage bin - SILO storage bins offer up to 800kg of capacity. Filter systems need to be installed with the ice machine to protect the 2-year parts and Labour warranty. Best suited to: Restaurants, Clubs / Pubs / Bars, Hospitality / Venues, Accommodation.



Gasket

Warranty

Recommended Bins

A Watermark approved* water filter, suitable for the water type at the place of installation must be used. SKOPE can provide a water filter that protects the Ice Maker, and ensures proper function and high quality ice production. Service or repair due to absence of a suitable water filter will not be covered by SKOPE warranty. Contact SKOPE for more information.

*Watermark approval is only applicable to Australian installations. Elsewhere, a suitable water filter must be used

© 2021 SKOPE Industries Limited | We reserve the right to alter specifications without notice. AUS Freephone: 1800 121 535



Watermark

Email: skope@skope.com

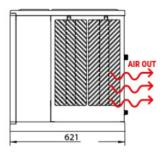
Last Revised 17 November 2022

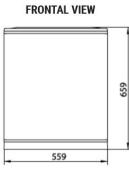
NZ Freephone: 0800 947 5673

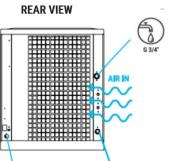
skope.com

SPIKA MS300 Slim

SIDE VIEW







SKOPE

3 0 1*

CENTRAL CROSS SECTION VIEW OF THE BASE B 93 ICE OUTLET Caída de hielo 38 483 38 35

Cabinet

Туре	SPIKA	
Finish	AISI 304 Stainless Steel	
Modular/Self Contained	Modular	
Dimensions		
	External	Packed
Height (mm)	659	795
Width (mm)	559	650
Depth (mm)	621	710
Footprint (m ³)	0.38	
Weight		
	Machine	Packed
Gross (kg)	70.4	82
Performance & Operating Con	nditions	
Max. Operating Temp.	43	
Air Temperature	10°C - 43°C	
Water Temperature	5°C - 38℃	
Recommended Water Pressure	1 bar / 6 bar	
	Full Dice	Half Dice
Litres of Water p/h	17.3	17.3
100kg Kwh	8.3	8.3
Plug Set Size	10 Amps	10 Amps
Heat Rejection (W)	2,746	2,746
Dimensions		

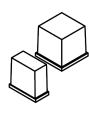
Ice Specifications

	Full Dice	Half Dice
Dimensions (mm)	26 x 23 x 26mm	23 x 11 x 26mm
lce cubes per cycle	240	480
Ice cube storage capacity (kg)	Separate Storage Bin Required. Choose from S160, S220, S350, S400, S500, SCS150, SCS300, SCD400, SCD600 & SD800 Bins.	

ΟŸ

Ice Production per 24 hour cycle (kg)

		Water temperature			
		10°C	15°C	21°C	30°C
Air temperature	10°C	317	315	290	270
	21°C	303	305	280	260
Air te	32°C	275	270	251	230
	43°C	225	220	198	180



Optional Accessories

Water Filter	Water Filter Kit for Modular (Part No. SXX11698)
Water Filter	Replacement Cartridge (Part No. SXX11696)**

**Two SXX11696 will be required at time of ordering.





SPIKA MS300 Slim on the SKOPE website



System Type

Refrigerant

Email: skope@skope.com

Vertical Evaporator System

R452A

AUS Freephone: 1800 121 535

skope.com