Modular Cooking Range Line 900XP 6-Burner Gas Boiling Top

ITEM #	
MODEL #	
NAME #	
SIS #	
AIA #	



391011 (E9GCGL6C00)

6-Burner (2x10 kW, 4x6 kW) gas Boiling Top

Short Form Specification

Item No.

To be installed on open base installations, bridging supports or cantilever systems. High efficiency flower flame burners with continuous power regulation and optimized combustion. Flame failure device as standard on burners to protect against accidental extinguishing. Exterior panels of unit in stainless steel with Scotch Brite finish. Pan supports in heavy duty cast iron. Extra strength work top in heavy duty 2 mm stainless steel. Rightangled side edges to allow flush-fitting junction between units.

Main Features

- Unit to be mounted on open base cupboards, bridging supports or cantilever systems.
- The four 6 kW and two 10 kW high efficiency burners are available in two different sizes to suit high performing cooking requirements of the most demanding customers:
- -60 mm burners with continuous power regulation from 1,5 to 6 kW
- -100 mm burners with continuous power regulation from 2.2 kW to 10 kW
- Gas appliance supplied for use with natural or LPG gas, conversion jets supplied as standard.
- Large sized pan support in cast iron (stainless steel as option) with long center fins to allow the use of the largest down to the smallest pans.
- Burners with optimized combustion.
- Flame failure device on each burner protects against gas leakage when accidental extinguishing of the flame occurs.
- Protected pilot light.
- The special design of the control knob system guarantees against water infiltration.
- Optional tilting plinth can be installed to cover the feet or the wheels.
- Suitable for countertop installation.

Construction

- Unit is 930 mm deep to give a larger working surface area.
- All exterior panels in Stainless Steel with Scotch Brite finishing.
- AISI 304 stainless steel worktop, 2mm thick.
- Model has right-angled side edges to allow flush fitting joints between units, eliminating gaps and possible dirt traps.

PNC 206086 🖵

Optional Accessories

Junction sealing kit

pan support

•	Draught diverter, 150 mm diameter	PNC 206132 🗖
•	Matching ring for flue condenser, 150 mm diameter	PNC 206133 🗅
•	Support for bridge type installation, 1200mm	PNC 206139 🗖
•	Support for bridge type installation, 1400mm	PNC 206140 🗖
•	Support for bridge type installation, 1600mm	PNC 206141 🗖
•	Single burner radiant plate for	PNC 206170 🗖

APPROVAL:



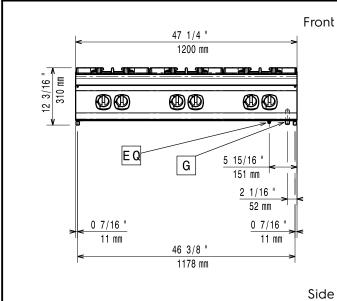


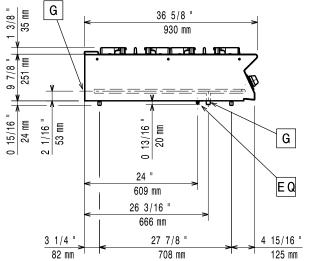
Modular Cooking Range Line 900XP 6-Burner Gas Boiling Top

•	Single burner ribbed plate for direct cooking - fits frontal burners only	PNC 206172	
•	Flue condenser for 1 module, 150 mm diameter	PNC 206246	
•	Water column with swivel arm (water column extension not included)	PNC 206289	
•	Water column extension for 900 line	PNC 206290	
•	Stainless steel double grid for 2 burners	PNC 206298	
•	Chimney upstand, 1200mm	PNC 206306	
•	Back handrail 1200 mm	PNC 206309	
•	Wok pan support for open burners (700/900)	PNC 206363	
•	Kit town gas nozzles (G150) for 900 gas boiling top	PNC 206384	
•	Side handrail-right/left hand (900XP)	PNC 216044	
•	Frontal handrail, 1200mm	PNC 216049	
•	Frontal handrail, 1600mm	PNC 216050	
•	Large handrail - portioning shelf, 400mm	PNC 216185	
•	Large handrail - portioning shelf, 800mm	PNC 216186	
•	2 side covering panels for top appliances	PNC 216278	
•	Pressure regulator for gas units	PNC 927225	

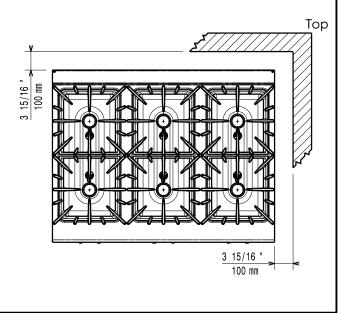


Modular Cooking Range Line 900XP 6-Burner Gas Boiling Top





Gas connection



Gas

Gas Power:

391011 (E9GCGL6C00)

Standard gas delivery: Natural Gas G20 (20mbar)

LPG; Natural Gas Gas Type Option:

Gas Inlet: 1/2"

Natural gas - Pressure: 7" w.c. (17.4 mbar)

Key Information:

Front Burners Power: 6 - 6 kW **Back Burners Power:** 10 - 10 kW Middle Burners Power: 6 - 0/6 - 0 kW

Back Burners Dimension -

Ø 100 Ø 100 mm

Front Burners Dimension mm

Ø 60 Ø 60

Middle Burners Dimension -

Ø 60 Ø 60 External dimensions, Width: 1200 mm External dimensions, Depth: 930 mm External dimensions, Height: 250 mm Net weight: 110 kg Shipping weight: 100 kg Shipping height: 570 mm Shipping width: 1110 mm

Shipping volume: 0.87 m³ If appliance is set up or next to or against temperature

sensitive furniture or similar, a safety gap of approximately 150 mm should be maintained or some form of heat

1370 mm

insulation fitted.

Shipping depth:

N9CG Certification group:

Modular Cooking Range Line 900XP 6-Burner Gas Boiling Top